scientific REPORTS



SUBJECT AREAS: EARTH SCIENCES ENVIRONMENTAL CHEMISTRY OCEANOGRAPHY ENVIRONMENT

> Received 17 February 2012

> > Accepted 27 April 2012

Published 23 May 2012

Correspondence and requests for materials should be addressed to P.A.L. (loka@nio.org; lokabharathi@yahoo. com)

Nitrogen-limited mangrove ecosystems conserve N through dissimilatory nitrate reduction to ammonium

Sheryl Oliveira Fernandes^{1,2}, Patricia C. Bonin^{2,3}, Valérie D. Michotey^{2,3}, Nicole Garcia^{2,3} & P. A. LokaBharathi¹

¹Marine Microbiology Laboratory, National Institute of Oceanography, CSIR, Dona Paula, Goa- 403004, India, ²Aix-Marseille Univ., Mediterranean Institute of Oceanography (MIO), CNRS/INSU, MIO UMR 7294, IRD, MIO UMR235, Marseille, 13288, cedex 09, France; ³Université du Sud Toulon-Var, MIO, CNRS/INSU, MIO UMR 7294, IRD, MIO UMR235, La Garde cedex, 83957, France.

Earlier observations in mangrove sediments of Goa, India have shown denitrification to be a major pathway for N loss¹. However, percentage of total nitrate transformed through complete denitrification accounted for <0-72% of the pore water nitrate reduced. Here, we show that up to 99% of nitrate removal in mangrove sediments is routed through dissimilatory nitrate reduction to ammonium (DNRA). The DNRA process was 2x higher at the relatively pristine site Tuvem compared to the anthropogenically-influenced Divar mangrove ecosystem. In systems receiving low extraneous nutrient inputs, this mechanism effectively conserves and re-circulates N minimizing nutrient loss that would otherwise occur through denitrification. In a global context, the occurrence of DNRA in mangroves has important implications for maintaining N levels and sustaining ecosystem productivity. For the first time, this study also highlights the significance of DNRA in buffering the climate by modulating the production of the greenhouse gas nitrous oxide.

angroves play a major socio-economic role to human communities in developing countries. They not only provide protection from tidal erosion, storm surges and trap sediment for land accretion² but also play an important role in biogeochemical transformations in coastal ecosystems³. These transformations are mainly microbially-mediated which catalyze various steps of the oxidative and reductive phases of elemental cycles. Reducing conditions in mangrove sediments are known to favour alternate respiratory pathways like denitrification, sulfate reduction, etc. Recently, it has been shown that denitrification and anammox operate in tandem resulting in N loss in tropical mangrove sediments¹. However, denitrification is a more important process which effectively reduces N load from the system. Though, denitrification is a major mechanism for NO_3^{-1} removal in coastal sediments⁴, it is also possible that its removal could proceed through other pathways. Nutrient regeneration could be important in N limited ecosystems like mangroves⁵ wherein the microbial community could be competing with the vegetation for inorganic N requirements. Internal regeneration could act as an efficient mechanism to meet the N demand from both the microbial and plant communities. As a sequel to earlier findings¹, we examined the down-core variation (at every 2 cm interval within 0–10 cm depth range) in nitrate reducing activity (NRA), dissimilatory nitrate reduction to ammonium (DNRA) and net nitrous oxide (N_2O) production in two tropical mangrove systems of Goa, India. The Divar mangrove ecosystem which is influenced by NH₄NO₃ input from ferromanganese mines located upstream⁶ was compared to Tuvem which is relatively pristine⁷. We hypothesize that mangroves are closed systems which efficiently conserve N through pathways like DNRA. Our observations reveal that ammonium is re-circulated within the mangrove systems through DNRA. This mechanism helps to overcome N limitation that could possibly arise due to demand from the biotic components.

Results

The Tuvem and Divar mangrove ecosystems are characterized by measurable pore water NO₃⁻ concentrations. Down-core variation in the concentraton of the nutrient showed a sub-surface maxima at Tuvem (36.62 (±2.91) µmol NO₃⁻-N L⁻¹ at 2–4 cm) (Table 1). At Divar, the concentration of the nutrient was found to decrease with depth with a maximum of 19.90 (±1.66) µmol NO₃⁻-N L⁻¹ at the surface. Examination of NRA at both the



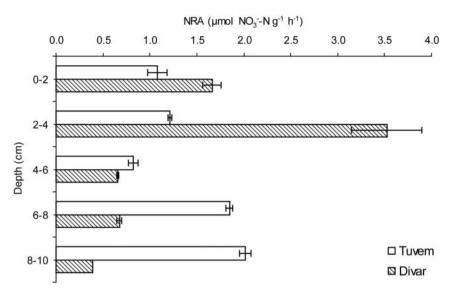


Figure 1 | Down-core variation in nitrate reducing activity (NRA) at the relatively pristine site Tuvem and anthropogenically-inflenced Divar. Error bars represent SDs.

locations revealed that the activity at Divar was comparatively higher within 0–4 cm occurring at a rate of 3.52(±0.38) µmol g⁻¹ h⁻¹ (≈1.07 µmol cm⁻³ h⁻¹) which is almost twice the rate recorded at Tuvem (Figure 1).

Labelling with ^{15}N to measure DNRA showed a steady increase in $^{15}NH_4^+$ over time at all depths investigated at both the locations. Downcore observations showed NO₃⁻ removal through DNRA occured $\sim 2x$ faster at the relatively pristine Tuvem than at the anthropogenically-influenced Divar ecosystem (Figure 2). Maximum NH_4^+-N retention in the Tuvem sediments was recorded at 2–4 cm occurring at a rate of 1.19 μ mol g^{-1} h^{-1} i.e. ~ 13.44 mmol m^{-2} h^{-1}. Co-occurring processes like anammox and denitrification were also measured¹ in conjunction with NRA and DNRA measurements. However, these results have been published separately (Table 1).

In the mangrove sediments of Goa, production of the greenhouse gas N_2O has been attributed to the denitrification pathway⁸. Apart from measuring N_2 production arising from anammox (Anx) and denitrification activity (DNT)¹, we measured net N_2O production to account for N loss in these systems. Nitrous oxide production at both

the locations was found to vary with depth. At Tuvem, maximum production of N₂O occurred between 2–6 cm (Figure 3). At Divar, a steady decrease in N₂O production with depth was observed. Here, N₂O production occurred at a rate of 2.71 nmol g⁻¹ h⁻¹ which was almost ~2x lower than the rate recorded at Tuvem.

For a more holistic view of the N cycle processes at Tuvem and Divar, the range of activities measured have been illustrated in Figure 4. If the maximum rate of occurrence is considered, it can be observed that NH_4^+ -N retention through DNRA is almost 15x higher than combined N_2O and N_2 loss through DNT in the Tuvem sediments (Figure 4). However, at Divar, NH_4^+ -N retention through DNRA proceeds only 3x higher than denitrification.

To understand N retention versus loss at Tuvem and Divar, the percentage of NH_4^+ -N retention through DNRA and loss as N_2O/N_2 through DNT and Anx was calculated based on the percentage of NO_3^- reduced. Our observations reveal up to 99% N retention in the sub-surface layers at both the locations (Table 1). Of the total NO_3^- reduced, the percentage of N loss was maximum at the deeper layer in Divar owing to elevated N_2 production through Anx.

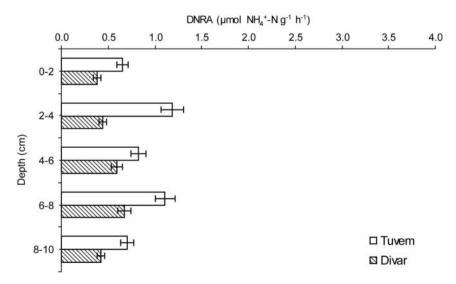


Figure 2 Down-core variation in rate of dissimilatory reduction of nitrate to ammonium (DNRA) at Tuvem and Divar. Error bars represent SDs.



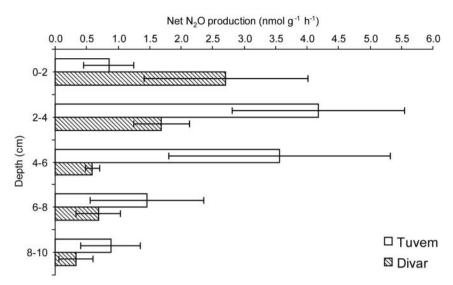


Figure 3 Down-core profile of net nitrous oxide production at Tuvem and Divar. Error bars represent SDs.

Discussion

Sediment characterization carried out in present investigation revealed that though Tuvem is relatively free from extraneous nutrient input, it is characterized by NO₃⁻ accumulation at depth ≥ 2 cm which could be attributed to it's intrinsic production. As a result, elevated NRA was observed at ≥ 2 cm at this location. At Divar, high rates of NRA were recorded within the first 4 cm. The top layers of the sediment at Divar are constantly replenished with NO₃⁻ either originating from internal generation through nitrification or from external anthropogenic sources viz.; sewage outfall, mining rejects, land-runoff during monsoon, etc. Elevated NRA at ≤ 4 cm indicates efficient transformation of NO₃⁻ through the reductive phase of the N cycle which helps to maintain low levels of the nutrient in this system. Values recorded for NRA at Tuvem and Divar are also in close range to those reported in coastal sediments⁹ where rates varying from 0.662–2.4 µmol cm⁻³ h⁻¹ have been reported.

Dissimilatory nitrate reduction to ammonium is an important mechanism that supplies available N in the system¹⁰. Ammonium

is known to be adsorbed easily onto clay particles¹¹. In organically rich mangrove sediments¹², NH_4^+ released through degradation of organic compounds could easily get bound to clay particles making it unavailable for biological uptake. In some areas, DNRA can remove more NO_3^- than denitrification¹³. Our observations reveal that DNRA values recorded in the present investigation were 2–3 orders higher as compared to rates reported in other marine sediment¹⁴. In the mangroves ecosystems of Goa, the process accounts for up to 99% of the NO_3^- reduced. In marsh sediments, DNRA has been estimated to account for up to 23% of the NO_3^- reduced¹⁵ which is far lower than observed in the current study. The DNRA process is probably responsible not only for NO_3^- removal, but also for a non-neglectable part of NH_4^+ production.

The partitioning of NO_3^- between denitrification and DNRA is affected by it's concentration and the quantity of carbon¹⁶. In carbon rich and N limited systems like Tuvem, the larger contribution of DNRA indicates that this ecosystem efficiently re-circulates available N and conserves it to overcome limitation. A similar scenario could

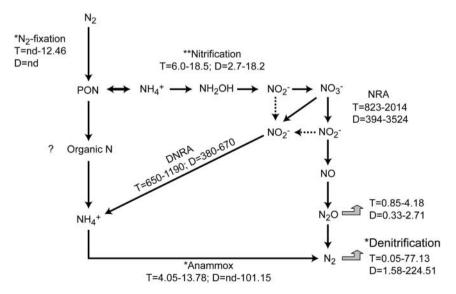


Figure 4 | Nitrogen cycling in mangrove sediments where microbially-mediated activity has been expressed as nmol $g^{-1} h^{-1}$. Tuvem= (T); Divar= (D); nd= not detected; *Fernandes et al.¹ **Krishnan & Loka Bharathi¹². At Tuvem, rates of N retention through DNRA are 15x higher than N loss through denitrification while at Divar they were only 3x higher. This observation indicates that NO₃⁻ reduction to NH₄⁺ results in N conservation especially in mangrove ecosystems that are not prone to anthropogenically derived N inputs.

	ł	1	
7			1
- 1			li
			3
	Ŀ.	3	

Depth	NO ₃ ⁻ -N in pore water	NRA	Anx	DNT	DNRA	*N loss	[◆] NH4+-N	◆N loss
(cm)	(µmol L⁻¹)	(µmol NO3 ⁻ -N g ⁻¹ h ⁻¹)	(µmol N ₂ g ⁻¹ h ⁻¹)	(µmol N ₂ g ⁻¹ h ⁻¹)	(µmol NH₄+-N g⁻¹ h⁻¹)	(µmol N ₂ -N g ⁻¹ h ⁻¹)	(% NRA)	(% NRA)
Location:	Tuvem							
0–2	23.02 (±1.66)	1.08 (±0.10)	0.00 (±0.00)	0.08 (±0.00)	0.65 (±0.06)	0.16 (±0.01)	60	15
2–4	36.62 (±2.91)	1.21 (±0.02)	0.02 (±0.01)	0.07 (±0.01)	1.19 (±0.12)	0.19 (±0.04)	98	15
4–6	7.89 (±0.65)	0.82 (±0.05)	0.00 (±0.00)	0.00 (±0.00)	0.82 (±0.08)	0.02 (±0.01)	99	2
6–8	$14.15(\pm 1.25)$	1.85 (±0.03)	0.00 (±0.00)	0.00 (±0.00)	1.11 (±0.11)	0.00 (±0.00)	60	0
8–10	8.92 (±0.83)	2.01 (±0.06)	0.00 (±0.00)	0.00 (±0.00)	0.70 (±0.07)	0.00 (±0.00)	35	0
Location:	Divar		· · ·	, , ,	(<i>i</i>	, v		
0–2	19.90 (±1.66)	1.66 (±0.10)	0.00 (±0.00)	0.22 (±0.01)	0.38 (±0.04)	0.45 (±0.02)	23	27
2–4	9.14 (±0.91)	3.52 (±0.38)	0.01 (±0.00)	0.04 (±0.00)	0.44 (±0.04)	0.09 (±0.01)	13	3
4–6	1.28 (±0.25)	0.66 (±0.01)	0.00 (±0.00)	0.00 (±0.00)	0.59 (±0.06)	0.00 (±0.00)	90	1
6–8	2.31 (±0.20)	0.68 (±0.03)	0.00 (±0.00)	0.01 (±0.00)	0.67 (±0.07)	0.02 (±0.01)	99	3
8–10	2.63 (±0.25)	0.39 (±0.00)	0.01 (±0.09)	0.05 (±0.00)	0.42 (±0.04)	0.30 (±0.18)	99	72

Note: NRA= nitrate reducing activity measured in nitrification blocked experiments; DNRA= Dissimilatory nitrate reduction to ammonium; Anx= Anammox; DNT= Denitrification activity. Though data for net N2O production has been used in calculating N loss, it has not been included in the above table as it is 2–3 orders lower in magnitude. A figure for the down-core variation in net N2O production has been provided. Measurements for Anx and DNT were carried out during the same sampling time but have been published in Fernandes et al.¹. The higher percentage of N loss observed at 8–10 cm in Divar is due to elevated N2 production through Anx at this depth.

*N loss = (Rate of N₂O production + DNT + Anx) x 2.

*NH₄⁺-N retention ($\sqrt[5]{n}$ NRA) = (NH₄⁺-N produced through DNRA / NRA) x 100.

*N loss (% NRA) = (N₂ production through DNT + Anx / NRA) x 100.

be expected at Divar. However, this ecosystem receives extraneouslyderived nutrients. As a result, the contribution of DNRA is relatively less as compared to ecosystems that need to conserve N. In anoxic estuarine sediments, degradation of organic matter results in sulfide enrichment^{17,18}. Chemolithoautotrophic DNRA is also known to couple the reduction of NO₃⁻ to the oxidation of H₂S/S²⁻ for the generation of NH₄⁺ which is a more readily utilisable form than NO₃⁻ and is less toxic than H₂S. As DNRA provides an electron donor¹⁹, the process could be linked to lowering levels of reduced sulfur forms in the aquatic system.

Nitrous oxide production was also seen to occur in the Tuvem and Divar sediments. As NO_3 removal is mainly routed through the DNRA pathway, it highlights the capacity of mangroves to buffer the climate against the production of N_2O through incomplete denitrification and it's consequent flux to the atmosphere.

Until now, mangroves have been known to function as efficient buffer zones mitigating large amounts of intrinsically produced nutrients as well as extraneously derived anthropogenic inputs²⁰ through denitrification. Our study shows that mangroves have the potential to buffer the climate by modulating the production of N₂O resulting from incomplete denitrification. This is achieved in exchange for NH₄⁺ that gets retained in the system perhaps within biologically acceptable limits through the DNRA pathway. The DNRA process is a major mechanism for NO₃⁻ removal rather than denitrification especially in N limited mangrove systems than those receiving nutrients through extraneous sources. Thus, these mangrove ecosystems have the potential to make a significant contribution to the N pool in coastal waters by accumulating and exporting inorganic N.

In many ecosystems, a possibility of N limitation has been suggested to occur in the near future²¹. This is mainly attributed to elevated atmospheric CO₂ concentrations which can reduce N mineralization²², consequently limiting the nutrient supply to plants. Besides, mangrove ecosystems are generally known to be rich in carbon but limited in N. Hence, N retention through DNRA could be an important strategy to overcome this constraint for ecosystem productivity. Most recent estimates using Global Land Survey (GLS) data and Landsat imagery have shown that the worldwide distribution of mangrove forests amounts to approximately 15x10⁶ ha²³. Thus, on a global scale, the prevalence of DNRA in mangrove and other carbon rich systems has critical implications for sustaining ecosystem productivity. We strongly recommend considering DNRA as a relevant process in future N cycling studies in mangrove ecosystems.

Methods

Sampling was carried out at two mangrove forests located along the Mandovi and Chapora rivers in Goa, west coast of India⁸. Sediment cores (inner diameter 7.5 cm, 20 cm length) for activity measurements were collected at low tide during May, 2008 from anthropogenically-inflenced site Divar ($15^{\circ}30'35''$ N and $73^{\circ}52'63''$ E) which lies along the river Mandovi and the relatively pristine Tuvem ($15^{\circ}30'94''$ N and $73^{\circ}47'65''$ E) along the river Chapora. The cores were maintained at 4° C until analyses. The cores were sectioned aseptically at 2 cm intervals to obtain representative samples at 0-2, 2-4, 4-6, 6-8 and 8-10 cm. For each sampling site, sediment corresponding to the same depth were pooled and homogenized. Each homogenized sample was further sub-divided as follows:

- (i) Duplicates (10 mL) for immediate analysis of NO3⁻-N in pore water.
- (ii) For NRA and net N₂O production, triplicate measurements were done at every time interval (0, 0.5, 1.0, 1.5, 2.0, 2.5 and 3.0 h; n=21 for each section of the core).
- (iii) For DNRA measurement, duplicate samples were maintained at every time interval (0, 2, 4, 6, 8, and 10 h; n = 12 for each section of the core).

To measure nitrate reducing activity (NRA), approximately 1 g wet weight sediment obtained from each representative section was transferred to 60 mL serum bottles. Ambient seawater was collected from site for media preparation. This seawater contained approximately 4.5 µmol NO3-N L-1. The seawater was amended with allythiourea (ATU) at a pre-standardized concentration of 125 µmol L⁻¹ to inhibit nitrification²⁴. The sediment slurry was briefly vortexed and the bottles were then filled with filter sterilized seawater up to the brim to create micro-aerophilic conditions. The bottles were capped with butyl stoppers and the slurry was gently mixed and incubated in triplicates under static conditions for up to 3 h as the nitrification inhibitor used became ineffective beyond this period. At the end of the sampling period, the bottles were gently swirled. The contents were transferred to 50 mL centrifuge tubes and centrifuged (REMI Compufuge CPR-24) at 5000 rpm and 4°C for 10 min. Nitrate in the supernatant was measured spectrophotometrically25 The NRA was determined from the fall in NO3⁻ level over time and has been expressed on a dry weight basis as µmol NO3⁻-N g⁻¹ h⁻¹. Net N2O production was measured as described elsewhere8.

DNRA measurements were carried out in conjunction with pore water nutrient analysis and measurement of N₂-fixation, Anx and DNT by mass spectrometry¹. Four mL of homogenised sediment from each section was transferred into 22 mL head-space vials. Four mL of filter sterilized seawater containing NO₃⁻-N at a final concentration of 10 µmol L⁻¹ was added. The vials were sealed with butyl stoppers, purged with He and pre-incubated for about an hour before addition of stock solution of ¹⁵NO₃⁻ (97.4 atom%, Isotech Mathesson, USA)²⁶ to obtain a final concentration of ⁸⁰ µmol L⁻¹. DNRA was measured by monitoring the progressive isotopic enrichment of ¹⁵NH₄⁺ for up to 10 h in the dark. Two or three vials were sacrificed by adding HgCl₂ (final concentration of 10 mmol L⁻¹) at each point of the time series (0, 2, 4, 6,

8 and 10 h). NH₄⁺-N in pore water and sediment was extracted by microdiffusion²⁷ and the N was analyzed by mass spectrometry. Unlabelled ammonium (1 µmol L⁻¹) was added to the filters after microdiffusion and this quantity was taken into account when calculating the DNRA activity. The samples were treated with a mild alkali (MgO) to convert NH₄⁺ to NH₃, which was trapped on acidified (50 µL, 0.5 N H₂SO₄) pre-combusted Whatman GF/C filters. To calculate the rate of flux from dissolved NO₃⁻¹ to dissolved NH₄⁺, equations derived by analogy with that of Dugdale & Goering²⁸ were used. DNRA was calculated using previously described equations²⁷ and the rate has been expressed as µmol NH₄⁺-N P₁⁻¹.

- Fernandes, S. O., Michotey, V. D., Guasco, S., Bonin, P. C. & Loka Bharathi, P. A. Denitrification prevails over anammox in tropical mangrove sediments (Goa, India). *Mar. Environ. Res.* 74, 9–19 (2012).
- Pernetta, J. C. Mangrove forests, climate change and sea level rise: hydrological influences on community structure and survival, with examples from the Indo-West Pacific. A Marine Conservation and Development Report, IUCN, Gland, Switzerland pp. 46 (1993).
- Thorsten, D. & José, L. R. Do mangroves rather than rivers provide nutrients to coastal environments south of the Amazon River? Evidence from long-term flux measurements. *Mar. Ecol. Prog. Ser.* 213, 67–77 (2001).
- Tuerk, K. J. S. & Aelion, C. M. Microbial nitrogen removal in a developing suburban estuary along the South Carolina coast. *Estuar. Coast.* 28, 364–372 (2005).
- Lovelock, C. E., Feller, I. C., Ball, M. C., Engelbrecht, B. M. J. & Mei, L. E. Differences in plant function in phosphorus- and nitrogen-limited mangrove ecosystems. *New phytol.* 172, 514–522 (2006).
- 6. De Souza, S. N. Effect of mining rejects on the nutrient chemistry of Mandovi estuary, Goa. *Indian J. Mar. Sci.* 28, 198–210 (1999).
- Krishnan, K. P, Fernandes, S. O., Chandan, G. S. & Loka Bharathi, P. A. Bacterial contribution to mitigation of iron and manganese in mangrove sediments. *Mar. Pollut. Bull.* 54, 1427–1433 (2007).
- Fernandes, S. O., Bonin, P. C., Michotey, V. D. & Loka Bharathi, P. A. Denitrification: An important pathway for nitrous oxide production in tropical mangrove sediments (Goa, India). *J. Environ. Qual.* 39, 1507–1516 (2010).
- Laverman, A. M., Van Cappellen, P., Van Rotterdam-Los, D., Pallud, C. & Abell, J. Potential rates and pathways of microbial nitrate reduction in coastal sediments. *FEMS Microbiol. Ecol.* 58, 179–192 (2006).
- Gardner, W. S. *et al.* Nitrogen fixation and dissimilatory nitrate reduction to ammonium (DNRA) support nitrogen dynamics in Texas estuaries. *Limnol. Oceanogr.* 51, 558–568 (2006).
- Laima, M. J. C. *et al.* Distribution of adsorbed ammonium pools in two intertidal sedimentary structures. Marennes-Oléron Bay, France. *Mar. Ecol. Prog. Ser.* 182, 29–35 (1999).
- Krishnan, K. P. & Loka Bharathi, P. A. Organic carbon and iron modulate nitrification rates in mangrove swamps of Goa, South west coast of India. *Estuar. Coast. Shelf S.* 84, 419–426 (2009).
- Scott, T. J., McCarthy, M. J., Gardner, W. S. & Doyle, R. D. Denitrification, dissimilatory nitrate reduction to ammonium, and nitrogen fixation along a nitrate concentration gradient in a created freshwater wetland. *Biogeochemistry* 87, 99–111 (2008).
- Koop-Jakobsen, K. & Giblin, A. E. The effect of increased nitrate loading on nitrate reduction via denitrification and DNRA in salt marsh sediments. *Limnol. Oceanogr.* 55, 789–802 (2010).
- Ma, H. & Aelion, C. Ammonium production during microbial nitrate removal in soil microcosms from a developing marsh estuary. *Soil Biol. Biochem.* 37, 1869– 1878 (2005).
- Bonin, P., Omnes, P. & Chalamet, A. The influence of nitrate and carbon inputs on the end products of bacterial nitrate dissimilation in marine sediment. *Toxicol. Environ. Chem.* 73, 67–79 (1999).
- Burton, E. D., Bush, R. T. & Sullivan, L. A. Fractionation and extractability of sulfur, iron and trace elements in sulfidic sediments. *Chemosphere* 64, 1421–1428 (2006).

- Laurent, M. C. Z., Gros, O., Brulport, J. P., Gaill, F. & Le Bris, N. Sunken wood habitat for thiotrophic symbiosis in mangrove swamps. *Mar. Environ. Res.* 67, 83– 88 (2009).
- Soonmo, A. & Gardner, W. S. Dissimilatory nitrate reduction to ammonium (DNRA) as a nitrogen link, versus denitrification as a sink in a shallow estuary (Laguna Madre/Baffin Bay, Texas). *Mar. Ecol. Prog. Ser.* 237, 41–50 (2002).
- Corredor, J. E. & Morell, J. M. Nitrate depuration of secondary sewage effluents in mangrove sediments. *Estuaries* 17, 295–300 (1994).
- Rütting, T., Boeckx, P., Müller, C. & Klemedtsson, L. Assessment of the importance of dissimilatory nitrate reduction to ammonium for the terrestrial nitrogen cycle. *Biogeosciences* 8, 1779–1791 (2011).
- 22. Hungate, B. A., Dukes, J. S., Shaw, M. R., Luo, Y. & Field, C. B. Nitrogen and climate change. *Science* **302**, 1512–1513 (2003).
- Giri, C. *et al.* Status and distribution of mangrove forests of the world using earth observation satellite data. *Global Ecol. Biogeogr.* 20, 154–159 (2011).
- Ginestet, P., Audic, J. M., Urbain, V. & Block, J. C. Estimation of nitrifying bacterial activities by measuring oxygen uptake in the presence of the metabolic inhibitors allylthiourea and azide. *Appl. Environ. Microbiol.* 64, 2266–2268 (1998).
- Wood, E. D., Armstrong, F. A. J. & Richards, F. A. Determination of nitrate in sea water by cadmium-copper reduction to nitrite. *J. Mar. Biol. Assoc. U.K.* 47, 23–31 (1967).
- Rich, J. J., Dale, O. R., Song, B. & Ward, B. B. Anaerobic Ammonium Oxidation (Anammox) in Chesapeake Bay Sediments. *Microb. Ecol.* 55, 311–320 (2008).
- Gilbert, F., Philippe, S., Bianchi, M. & Bonin, P. Influence of shellfish farming activities on nitrification, nitrate reduction to ammonium and denitrification at the water-sediment interface of the Thau lagoon, France. *Mar. Ecol. Prog. Ser.* 151, 143–153 (1997).
- Dugdale, R. C. & Goering, J. J. Uptake of new and regenerated forms of nitrogen in primary productivity. *Limnol. Oceanogr.* 12, 196–296 (1967).

Acknowledgements

The authors are thankful to Dr. S. R. Shetye, Director, NIO, India and Dr. Richard Sempere, Director, MIO, Marseille, France for the facilities. SOF is grateful to the Embassy of France in India for the award of *Sandwich PhD Scholarship* (2008) which has enabled her to carry out a part of this work at MIO, Marseille. SOF is also thankful to the Council of Scientific and Industrial Research (Govt. of India) for the award of *Senior Research Fellowship* (2006-09) and *Research Associateship* (2011). The authors appreciate the help of Mr. Santosh Shirodkar during field sampling. We thank the anonymous reviewer and Ms. Monica F. Costa, editorial board member, *Scientific Reports*, for their useful suggestions that helped us improve this manuscript. This is NIO contribution no. 5171.

Author contributions

SOF, PCB & PAL conceived the study. SOF, PCB & VDM prepared the samples. NG assisted in analysis of nutrients. SOF carried out the experiments, data analyses and wrote the manuscript. PAL, PCB and VAL reviewed the manuscript.

Additional information

Competing financial interests: The authors declare that they have no competing financial interests.

License: This work is licensed under a Creative Commons

Attribution-NonCommercial-ShareAlike 3.0 Unported License. To view a copy of this license, visit http://creativecommons.org/licenses/by-nc-sa/3.0/

How to cite this article: Fernandes, S.O., Bonin, P.C., Michotey, V.D., Garcia, N. & LokaBharathi, P.A. Nitrogen-limited mangrove ecosystems conserve N through dissimilatory nitrate reduction to ammonium. *Sci. Rep.* **2**, 419; DOI:10.1038/srep00419 (2012).